

RESEARCH

Managing for Salmon Resilience in California's Variable and Changing Climate

Bruce Herbold¹, Stephanie M. Carlson², Rene Henery^{3,4}, Rachel C. Johnson^{5,6}, Nate Mantua⁵, Michelle McClure⁷, Peter Moyle⁶, and Ted Sommer⁸

Volume 16, Issue 2 | Article 3

https://doi.org/10.15447/sfews.2018v16iss2art3

Corresponding author: bherbold@gmail.com

- 1 Consultant Oakland, CA 94610 USA
- 2 Department of Environmental Science, Policy, and Management University of California, Berkeley Berkeley, CA 94720 USA
- 3 Trout Unlimited San Rafael, CA 94903 USA
- 4 Global Water Center University of Nevada, Reno Reno, NV 89557 USA
- 5 Fisheries Ecology Division, Southwest Fisheries Science Center NMFS-NOAA
 - Santa Cruz, CA 94060 USA
- 6 Center for Watershed Sciences University of California, Davis Davis, CA 95616 USA
- 7 Fishery Resource Analysis and Monitoring Division Northwest Fisheries Science Center NMFS-NOAA Seattle, WA 98112 USA
- 8 California Department of Water Resources Sacramento, CA 95814 USA

ABSTRACT

California's salmonids are at the southern limits of their individual species' ranges, and display a wide diversity of strategies to survive in California's highly variable climate. Land use changes after statehood in 1850 eliminated important habitats, or blocked access to them, and reduced the abundance, productivity, and distribution of California's salmon. Habitat simplification, fishing, hatchery impacts,

and other stressors led to the loss of genetic and phenotypic (life history, morphological, behavioral, and physiological) diversity in salmonids. Limited diversity and habitat loss left California salmon with reduced capacity to cope with a variable and changing climate. Since 1976, California has experienced frequent droughts, as were common in the paleo-climatological record, but rare in the peak dam-building era of 1936–1976. Increasing temperatures and decreasing snowpacks have produced harsher conditions for California's salmon in their current habitats than they experienced historically. The most likely way to promote salmon productivity and persistence in California is to restore habitat diversity, reconnect migratory corridors to spawning and rearing habitats, and refocus management to replenish the genetic and phenotypic diversity of these southernmost populations.

INTRODUCTION

Chinook Salmon, Coho Salmon, and Steelhead populations in California have declined precipitously since the mid-1800s (Ricker 1981; Yoshiyama et al. 1998, 2001; NMFS 2009; Williams et al. 2006, 2012). Many of California's salmonid populations are either extirpated or at risk of extinction. How to manage salmon and Steelhead populations in California's variable and changing climate was the topic of a workshop held at the University of California, Davis, in September 2015. (A video recording of the entire workshop is available at: *https://cmsi.ucdavis.edu/ events/salmon-and-climate-symposium.html.*) We explore issues raised at that workshop, with emphasis

VOLUME 16, ISSUE 2, ARTICLE 3

on possible management approaches to improve salmon resilience in California.

Salmon resilience is based on habitat heterogeneity. Salmon in California had have access to diverse freshwater and estuarine habitats, and display an array of life history and physiological adaptations to the challenges posed by the dynamic climate. Diverse habitats support genetic and phenotypic diversity among populations, providing opportunities to optimize growth and survival at early life stages (Figure 1). Climate variations included multi-year and multi-decadal droughts, including the so-called mega-droughts of the medieval warm period from 800 CE to 1300 CE (Stein 1994). Salmon also face varying ocean conditions such as year-to-year El Niño/La Niña cycles (Fiedler and Mantua 2017), and the multi-decadal patterns of the Pacific Decadal Oscillation (Mantua et al. 1997) and the North Pacific Gyre Oscillation (Di Lorenzo et al. 2008). Diverse habitats for diverse genotypes and phenotypes can provide a portfolio of options to support sustainable salmon populations in challenging climates (Hilborn et al. 2003; Figge 2004; Koellner and Schmitz 2006; Schindler et al. 2010, 2015).

Salmon adaptations to earlier conditions in California are mismatched with current habitats. Dams, water management, logging, levees, and land use changes have simplified California's mosaic of aquatic environments. Populations of naturally-spawning Chinook Salmon are at historically low levels despite regulatory and management efforts, restoration work, and large hatchery programs. In addition, the genotypic and phenotypic traits expressed by California's salmon have become less diverse because of the cumulative effects of hatcheries, harvest, and altered habitats. Restoration of diverse habitats, genotypes, and phenotypes may permit salmonids to adapt to new and changing conditions in freshwater and the ocean.

Climatic Effects on Salmon Habitat

The habitat-forming processes that affect salmon in freshwater are driven by California's Mediterranean climate interacting with the state's diverse topography and geology. Paleoclimate reconstructions show much longer droughts before California became a state in 1850, but such droughts were periods

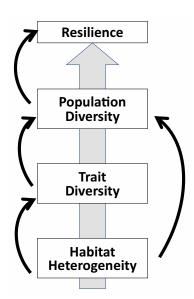


Figure 1 Conceptual model of how habitat heterogeneity creates trait and phenotypic diversity to promote population resilience. Source: S.M. Carlson.

of more frequent moderately dry years with fewer moderately wet years (Stein 1994; Ingram and Malamud–Roam 2013). The mega-droughts (occurring between 900 and 1400 CE) were often followed by floods greater than any seen since (Biondi et al. 2000; Ingram and Malamud–Roam 2013). Thus, the climatic extremes to which California salmonids were exposed before 1850 were greater than those since.

Central Valley watersheds include high-elevation catchment areas (to 4,421 m) with often-persistent snowpacks that extend the runoff season. In the Central Valley, salmon distribution was always limited by hot, dry summers and sub-freezing temperatures in winter at high elevations. Eight widely-separated major rivers drain into a catchment area 720km long and averaging 62km wide, culminating in a common delta that enters San Francisco Bay.

California's coastal-zone climate features moderate temperatures. The Coast Range is lower (max elevation 2,268 m) and seldom develops a persistent snowpack. From December to March, the many isolated coastal watersheds have "flashy" hydrographs with frequent overbank flows. In late summer and fall, flows are extremely low, even dry in many reaches. Large coastal basins like the Klamath/Trinity have substantial catchment areas at both high and low elevation. This produces a "transitional" hydrograph with high runoff from fall and winter rains, and snowmelt runoff in spring to early summer. Coastal fog from April to September improves stream habitat by cooling streams and reducing evaporation (Johnstone and Dawson 2010).

Variability in annual precipitation (Figure 2) is higher in California than in any other state in the continental US (Dettinger 2011). This variability rests entirely on November–May precipitation, producing extreme fluctuations in freshwater salmon habitat quality and quantity. Precipitation from June through October is negligible. Years of high snowfall have high runoff from May through July. In other years, warm "atmospheric river" storms generate rapid runoff that leads to overbank flows in November– March (Ralph and Dettinger 2012). In extreme drought years, like 1976–1977, 1987–1992, and 2013–2016, stream flows remain low year-round.

Almost all California rivers are impounded. Reservoirs provide flood control in wet winters, and water delivery to cities and irrigated agriculture during drier times. As a result, reservoir operations flatten the natural hydrograph. Reservoir storage volume and release patterns have large effects on temperature and flow conditions downstream, often controlling salmon habitat quality, location, and quantity.

Annual variability in water supply, water management actions, and habitat alteration drive estuarine conditions for Central Valley fish. Wet years inundate flood-control bypasses that provide habitat beneficial to the growth of outmigrating young salmon (Sommer et al. 2001, 2004, 2005). Wet years extend freshwater conditions down to Suisun and San Pablo bays, where most remaining or restored tidal wetlands occur. Wet years provide pulses of freshwater that help guide salmon adults back to spawning grounds. Lower river flows produce fewer of these benefits. Coastal estuaries vary less because there are reduced effects of snowpack, water management activities change less from year to year, and wetland habitats are available in all years (Hayes et al. 2006).

Ocean habitat and food web productivity vary dramatically within and between years and across decades, causing salmon survival and return rates to vary greatly. Changes in Pacific physical patterns

associated with El Niño conditions have further destabilized salmon survival rates (Kilduff et al. 2015). Seasonal shifts in surface wind patterns produce a strong seasonal pattern in temperature, currents, and nutrient suspension. Upwelling within this California Current System controls near-shore productivity (Checkley and Barth 2010). In winter months, consistent southerly and southwesterly winds typically produce onshore and northerly movement of relatively warm and nutrient-poor surface waters and coastal downwelling. In spring and summer, variable northwesterly winds move surface waters southward and offshore; these surface waters are replaced by cooler, nutrient-rich water from lower depths and higher latitudes. These cooler, nutrient-rich waters support a lipid-rich food web beyond the continental shelf from Vancouver Island to Pt. Conception (Checkley and Barth 2009).

As juvenile salmon leave the estuary, they experience the most direct effects of ocean conditions (Beamish and Mahnken 2001; Satterthwaite et al. 2014). Warmer-than-average periods in the California Current System reduce food quality and production, shift salmon predator distributions and diets, and reduce early marine survival for Coho and Chinook Salmon (Peterson and Schwing 2003; Wells et al. 2016, 2017). Higher survival rates occur in years during which salmon enter the ocean when food is plentiful (Duffy and Beauchamp 2011; Wells et al. 2012; Dale et al. 2016). When food is scarce, early marine survival is low, and only the fish that grow the fastest in the freshwater survive to adulthood (Woodson et al. 2013).

Historic Habitat Heterogeneity in California

The Central Valley, formed by the San Joaquin and Sacramento rivers and their tributaries, is a highly diverse and dynamic landscape. Consistent flows from volcanic springs from Mt. Lassen and Mt. Shasta, with variable snowmelt from the Sierra Nevada, fed the Sacramento River through 2,400km of steep, cold streams and meandering mid- elevation rivers, to support 46,620 sq km of lowland floodplains, wetlands, and water bodies (Yoshiyama et al. 2001). The San Joaquin River arises from snows on the southern, higher peaks of the Sierra Nevada, and formerly cascaded through

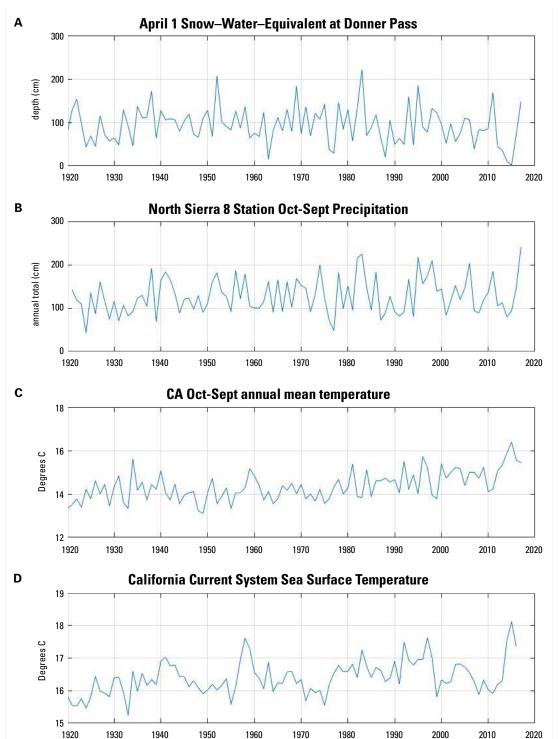


Figure 2 Time-series for key climate drivers of California's salmon habitat from long-term monitoring stations. End-ofseason snow-water equivalent, amount of water in the snowpack at Donner Pass near Tahoe (A) changes sharply from year to year. The snowpack was zero in 2015 for the first time on record. Runoff from the Northern Sierra (B) shows wide vear-to-vear variation but little trend. Statewide average (Oct-Sept) temperatures (C) show a warming trend since the 1970s in addition to high year-to-year variation. Prominent peaks and valleys in annual mean Sea Surface Temperatures in the California Current System (D), correspond with those in the statewide terrestrial air temperature record (C)

Sources: Snow–water equivalent data for Donner Pass and North Sierra 8 Station Precipitation Index data obtained from the California Department of Water Resources (*http://cdec.water. ca.gov*). Statewide-average water year precipitation and air temperature data were obtained from the National Climate Data Center's U.S. Climate Division Data (*http://www.ncdc.noaa.gov/ cag/time-series/us*) granite and glacial outwash into vast marshes and seasonal inland swamplands (The Bay Institute 1998). These river systems converged in expansive tidal wetlands and joined smaller tributaries to flow into San Francisco Bay and the Pacific Ocean (Whipple et al. 2012). Northern California's coastal tributaries are shorter, rain-dominated systems; many supported oversummering habitat of deep pools formed around downed redwoods, beaver dams, or bedrock. Salmonids found winter rearing habitat on flood benches, complex side channels, and intermittent tributaries. Estuaries, floodplains, and tidal marshes provided productive rearing habitat for outmigrant salmon and steelhead before they entered the Pacific Ocean (Healey 1982; Simenstad et al. 1982).

California's salmonids adapted to the diversity and dynamism of the state's habitats and climate. Some are migratory and some are resident, some are semelparous and others iteroparous, some spend substantial portions of their lives in freshwater and others move quickly to the ocean (Kendall et al. 2014; Moyle et al. 2017). These multiple life- history strategies allowed them to exploit freshwater and

estuarine habitats that varied from year to year in location, amount, and quality. Diverse phenotypes allowed adaptation to local conditions and produced populations resilient to fire, flood, earthquake, landslide, and drought. This diversity is exemplified by the Central Valley Chinook Salmon complex, comprising four distinct runs named for their respective seasons of adult migration (Fry 1961) (Figure 3). Although each run is named for the time of adult return, all life stages of Chinook Salmon are present in the system year-round. Both wild spring-run and hatcheryreared late-fall-run Chinook Salmon migrate more quickly and survive better in wetter years (Michel et al. 2013, 2015; Cordoleani et al. 2017). Distinct, naturally-spawning populations of Coho and Chinook Salmon occur in large coastal systems such as the Klamath and Eel rivers. Steelhead and resident Rainbow Trout also occupy many rivers year-round as far south as the Tijuana

River. Salmonid life-history variation in response to California's heterogeneous landscape and variable climate suggests a broad capacity to withstand and adapt to climate variability and change if diverse habitats are available.

California's salmon-bearing rivers formerly supported a suite of ecosystem processes that drove biological productivity. Interconnections among aquatic habitat types distributed production across the landscape. Pacific Salmon played complex and critical roles in ecological productivity. Eggs and spawned-out carcasses provided ocean nutrients to nutrientlimited, montane streams. These imported nutrients nourished everything from invertebrates to birds, deer to covotes, and redwood trees to wine grapes (Merz and Moyle 2006). In the valleys, flood flows created productive habitat for outmigrating juvenile salmon, diversified their size and migration timing, and conveyed prey and nutrients downstream. Estuaries, with ocean and freshwater inputs of nutrients and food, provided a highly productive zone for rearing and smoltification (Sommer et al. 2001, 2004, 2005). Materials from upstream also provided flow and

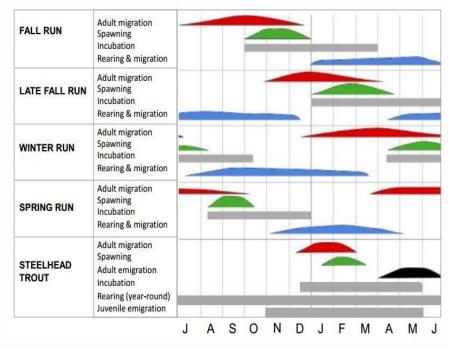


Figure 3 Central Valley salmon with multiple life stages of all four runs of salmon and steelhead in the freshwater landscape year-round. This variation spreads extinction risk within populations, across evolutionarily significant units, and brings resilience to populations. Source: CH2M Hill for the California Rice Promotion Board.

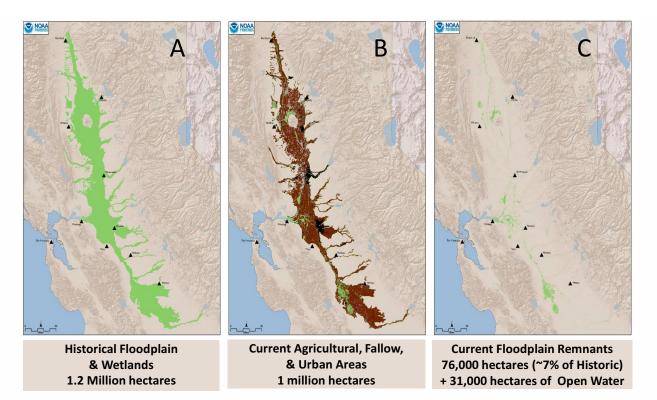


Figure 4 (A) Historical floodplain and Delta wetlands habitat; (B) remnant floodplain and wetland habitat currently in agricultural lands, fallow lands, or urban areas; and (C) floodplain and wetland remnants. Sources: The Bay Institute the Sierra of the Sea GIS maps and USDA 2014 Cropland Data Layer.

chemical cues to guide adults back to their natal streams. California's extremely productive salmonid assemblage supported Native American fisheries for thousands of years (McEvoy 1986).

The Modern Salmonid Landscape

Since statehood, watersheds of the Central Valley and Coast Range have undergone radical transformations. Less than 5% of the native wetland, riparian, and floodplain habitats remain in the Central Valley (Whipple et al. 2012). Hydraulic mining and logging produced dammed, denuded, and channelized headwater streams, and sent massive sediment and contaminant loads downstream (The Bay Institute 1998). Coastal streams were straightened, and pondforming redwoods and beaver were removed. Thus, much of the quantity and complexity of salmonid habitat was lost, and the remaining habitat was often greatly simplified and impaired.

Dams and diversions disconnected rivers from their upstream reaches and reshaped hydrodynamic processes. State and federal water projects now control river flows throughout the Central Valley in all but the most extreme floods and droughts. Coordinated operation of reservoirs, pumps, and canals removes as much as 7.4 billion cubic meters of freshwater from the San Francisco Bay-Delta estuary each year. Timing and volumes of reservoir releases control much of salmon survival downstream (Zeug et al 2014). Native landscapes have been almost entirely supplanted by urban and agricultural landscapes (Figure 4). Dams and levees block access to more than 70% of anadromous salmonid spawning and rearing habitats (Figure 5; Yoshiyama et al. 1998) and limit the diversity of habitats that salmon can access (McClure et al. 2008). Along the coast, road construction, channel alteration, dams, and diversions impede migration, disrupt physical processes in streams, and reduce estuarine and tidal marsh habitat.

AUGUST 2018

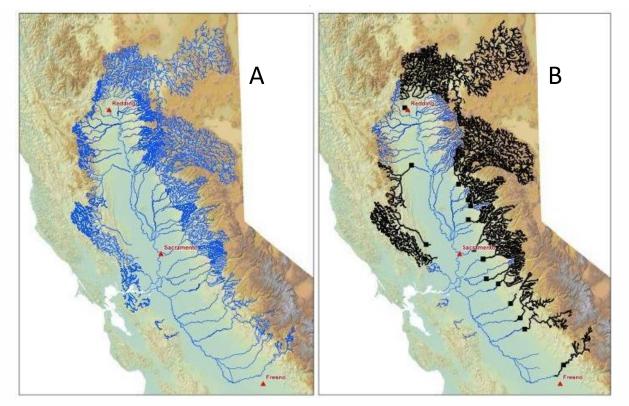


Figure 5 Historical habitat accessible to salmonids (**A**, in blue) and lost upstream habitat (**B**, in black) from construction of impassible dams (black squares). (**B**, in blue) Remaining anadromous habitat for multiple life stages of salmon is largely confined to the valley floor. Modified from Lindley et al. (2016).

Climatic Effects on Salmon in the Modern Landscape

Decadal-scale climate variations, combined with physical degradation and loss of freshwater and estuarine habitats, have driven down salmon abundance. California's salmon populations have suffered rapid declines under recent simultaneous extremes in freshwater and marine conditions. These sharp population declines are followed by persistent periods of low-productivity for natural populations, leading to weak recovery (Willmes et al. 2018). Subsequent extreme events then affect smaller populations, leading to lower and slower recoveries (Lindley et al. 2009). Consecutive years of drought and exceptionally high air, stream, and sea surface temperatures have had widespread negative effects on the freshwater, estuary, and marine phases of Chinook and Coho Salmon and steelhead from 2012-2016 (Williams et al. 2016).

The drought of 2012–2016 contained several features consistent with climate change effects generally, especially exceptionally high temperatures and the low percentage of precipitation as snow. Responses of salmon and their ecosystem to this drought may foreshadow future trends. Much of the northeast Pacific Ocean, including areas typically used by California salmon and steelhead, experienced record high sea surface temperatures from 2014 to 2016 (Jacox et al. 2017). A "warm blob" formed offshore of the Pacific Northwest region in fall 2013 (Bond et al. 2015). Off the coast of southern and Baja California, upper ocean temperatures became anomalously warm in spring 2014, and this warming spread to the central California coast in summer 2014. In fall 2014, a shift in wind and ocean current patterns caused the entire northeast Pacific to experience unusually warm sea surface temperatures from the West Coast offshore for several hundred kilometers (Swain et al. 2017). The California Current System overall experienced its warmest 3-year average temperatures

on record from 2014–2016, with 2015 having the record warmest year going back to at least 1920 (Jacox et al. 2017). These extraordinarily warm conditions presented salmon with a combination of physiological stress and reduced food availability.

California had well-below-average precipitation in water years 2012–2015, record high surface air temperatures in 2014 and 2015, and record low snowpack in 2015. Anomalously high air temperatures made this a "hot drought," in which high surface temperatures substantially amplified annual water deficits during the period of belowaverage precipitation (Williams et al. 2015). The combination of heat and dryness may be the most extreme in the past 500 or more years (Diffenbaugh et al. 2015), and is likely to become more extreme (Singh et al. 2016). Further, droughts and floods are both expected to become more frequent, producing greater volatility in conditions from year to year (Swain et al. 2018). Thus, although floods and droughts in the last 250 years are not as great as those in the paleo-climatological record, California salmon in their present landscape now encounter more stressful climatic conditions than those in which they evolved.

In 2014 and 2015, low reservoir storage, low precipitation, and high air temperatures elevated stream temperatures to historic extremes in many watersheds. The lack of cold water behind Shasta Dam led to a loss of suitable stream temperature in winter-run Chinook spawning grounds in September 2014. Stream temperatures exceeded the 56°F (13°C) target in 2014 and 2015, and contributed to 95% mortality of eggs and fry in those years (Johnson et al. 2017). There were similar concerns in the Klamath Basin in the summers of 2014 and 2015 because high stream temperatures elevated the effect of pathogens. These concerns prompted emergency reservoir releases that aimed to lower downstream temperatures and reduce risks to salmon. Thus, the freshwater environment was harsh for salmonid populations throughout California during the recent drought, and led to changes to water operations in attempts to mitigate for low precipitation, stream flow, and water storage.

- - --

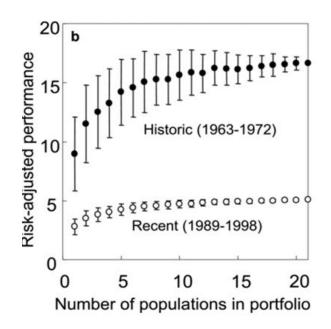
VOLUME 16, ISSUE 2, ARTICLE 3

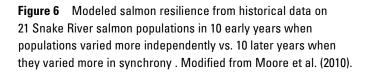
Changes in Salmon as a Result of Current Conditions

Lost Genetic Independence

Genetic diversity is greatly reduced in Central Valley Chinook Salmon (Meek et al. 2014; 2016). Reduced numbers of populations and reduced population sizes, combined with the loss of genetic and demographic independence, make remaining salmon populations more vulnerable to extinction (Lindley et al. 2007).

Financial analysts use the "Sharpe Ratio" (performance divided by variability; Sharpe 1994) to estimate risk-based performance. The same approach can describe fish dynamics (Moore et al. 2010). Salmon and steelhead sub-populations that vary more independently produce larger and more stable yields (Hilborn et al. 2003; Schindler et al. 2010; Moore et al. 2014). The greater stability and performance of populations when sub-populations vary independently—the portfolio effect—has been quantified in several salmon systems, e.g., in the Snake River (Figure 6). Extirpation of several Central Valley salmon sub-populations and increased synchrony among the remaining sub-populations





AUGUST 2018

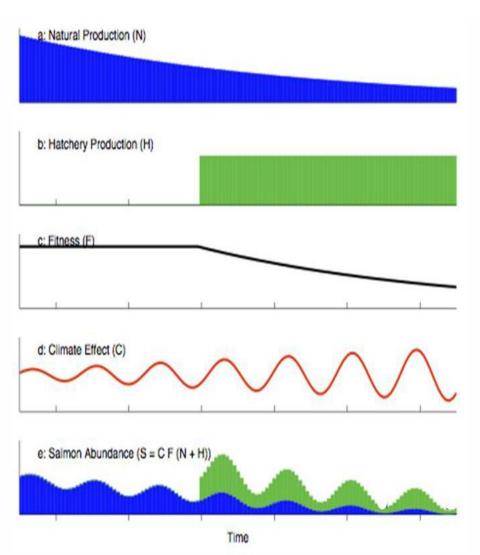


Figure 7 Interactive effects of reduced natural production of salmon (N) with more stable production of less-fit hatchery fish (H) lowers fitness (F) overall. With no variability in population response, climatic trends (C) ratchet all abundances downward, but the proportion of hatchery fish increases Source: S Lindley, NMFS.

greatly reduces their risk-adjusted performance and bodes ill for long-term resilience of the Central Valley's salmon production system (Figure 7) (Lindley et al. 2007; Carlson and Satterthwaite 2011; Satterthwaite and Carlson 2015; Franks and Lackey 2015).

Lost Habitat

Important salmon habitats have become unavailable, eliminated, or simplified, resulting in extirpation of some populations and a fundamental shift in the dominant life histories within and among subpopulations. Spring-run Chinook Salmon were formerly the basis of the commercial and recreational salmon fishery. Their success was the result of the quantity, quality, and reliability of accessible highelevation habitat for adult holding, spawning, and juvenile rearing (Fisher 1994; Yoshiyama et al. 1998, 2000). Spring-run spent variable lengths of time growing in streams, floodplains, and rivers before migrating to the ocean, so they were often large, and entered the ocean over a broad window of time. This diversity in timing and size likely buffered them from many stressors.

Impassable dams on all major Central Valley rivers have shifted the advantage to fall-run salmon that use valley-floor habitats. California's climate is expected to continue warming, and precipitation events are expected to become more extreme. This warming is likely to cause higher snowlines and widespread declines in California's snowpack, more precipitation as rain, and warmer stream, estuary, and coastal ocean water temperatures (Cloern et al. 2011). Summer and fall water temperatures on

the valley floor may rise more sharply than winter temperatures and become even more challenging for cold-water fish (Cloern et al. 2011). The windows of appropriate conditions for Central Valley Chinook Salmon to complete the freshwater part of their life cycle are likely to narrow even more, in both time and space. Winter-run are blocked from the reliable cold-water spawning grounds coming off Mt. Shasta, and spring-run are blocked from most reliably cold water habitat in the upper reaches of Sierra Nevada streams. These US Endangered Species Act (ESA)listed runs-winter-run and spring-run-already require substantial habitat, harvest, and hatchery management to reduce their extinction risks. Without significant alleviation of existing stressors, climate change will make survival difficult for fall-run and late-fall-run Chinook Salmon, as well (Moyle et al. 2017).

The loss of access to reliable good conditions in the freshwater environment means that the proximate cause of low return rates is often ascribed to poor ocean conditions (Lindley et al. 2009). This emphasis on the role of the ocean in year-to-year variance in abundance masks the larger problem of persistently poor conditions in freshwater (Table 1). Occasionally, freshwater conditions can become extraordinarily bad, as for winter-run Chinook Salmon in 2014-2015 (Figure 8; SWRCB 2016; Kratville 2016, unreferenced, see "Notes"). Winterrun Chinook Salmon are especially vulnerable because they only have one spawning ground, now limited to the tailwaters below Keswick Dam. In 2013, ocean conditions were supportive while the drought produced mildly stressful conditions on the spawning grounds. Then, in 2014 and 2015,

conditions were extremely stressful in both the ocean and freshwater. As the drought was nearing its end in 2016, conditions became more moderate in both habitats (Figure 8). Thus, oceanic habitat conditions vary from good to poor, and have a greater influence than freshwater conditions on year-to-year variability in salmon numbers. However, climate variability has an amplified effect on freshwater production in California because there is so little freshwater habitat now available to salmon. Increased variability in northeast Pacific Ocean conditions is likely to make conditions more frequently stressful for salmon in the ocean (DiLorenzo and Mantua 2016; Jacox et al. 2017). However, if more numerous and more diverse juvenile salmon arrived at the ocean at different times and at different sizes, it is likely that adult returns would be less sensitive to inter-annual variation in ocean conditions.

In freshwater, floodplain habitat use has been a focus of research for the past 15 years; seasonallyinundated floodplains provide foraging habitat and more food (Sommer et al. 2001; Sommer et al. 2004; Corline et al. 2017). Such habitat and food supply enhance juvenile salmon growth, compared to the nearby mainstem Sacramento River (Figure 9) (Sommer et al. 2001; Jeffres et al. 2008; Henery et al. 2010). Ephemeral and intermittent streams show a seasonality similar to floodplains and may also be important habitats for California salmon and trout (Limm and Marchetti 2009; Hwan et al. 2017; Phillis et al. 2018).

Access to spatially-diverse habitats influences fish growth rates, movement, and phenotypic diversity (Hilborn et al. 2003; Schindler et al. 2015; Lisi et al.

Table 1 Environmental conditions (poor, moderate, or good) in freshwater and marine aquatic ecosystems influence predicted salmon population sizes and limiting factors on the populations. Consistently poor freshwater conditions result in only moderate or small population sizes, depending on the variable quality of ocean conditions (highlighted in grey boxes).

Ocean conditions	Freshwater conditions	Population size	Limiting factors	Example year
Good	Good	Large	Competition/Predation Habitat	
Poor	Good	Moderate	Ocean conditions Food	
Good	Poor	Moderate	Spawning habitat Rearing habitat	2013, 2016
Poor	Poor	Small	Food and space -> Extinction spiral	2014, 2015

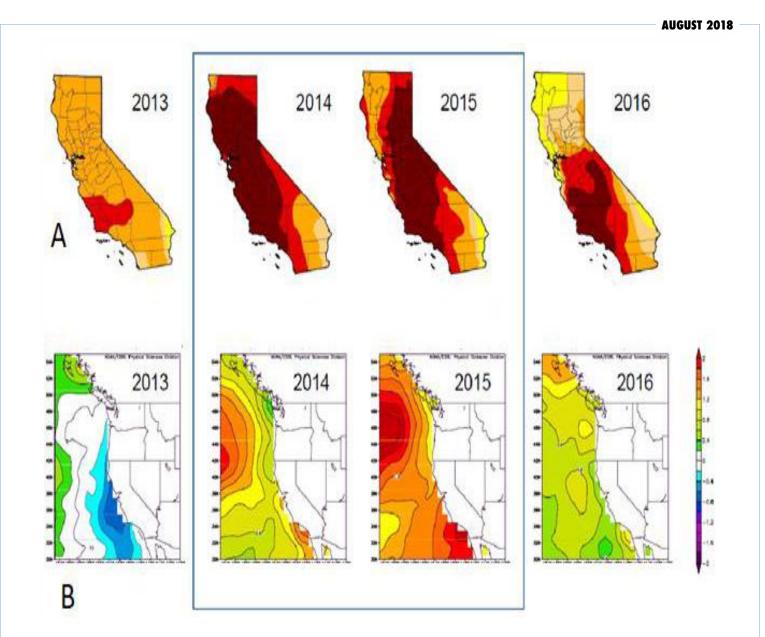


Figure 8 Salmon experienced years of extreme temperatures in the freshwater and ocean life stages in 2013–2016. (**A**) Severity of drought conditions from abnormally dry (yellow) to exceptional drought (dark red) measured in August each year. (**B**) Observed annual mean ocean temperature anomalies with colder than normal (blues) and warmer than normal (yellows/reds) relative to the 1981–2010 average. Note the extreme conditions experienced in 2014–2015 (boxed) in both aquatic habitats in the salmon life cycle indicating the cumulative effects of warming Sources: *http://www.droughtmonitor.unl.edu*; bottom-row images provided by the NOAA/ESRL Physical Sciences Division, Boulder Colorado from their website at *http://www.esrl.noaa.gov/psd/*.

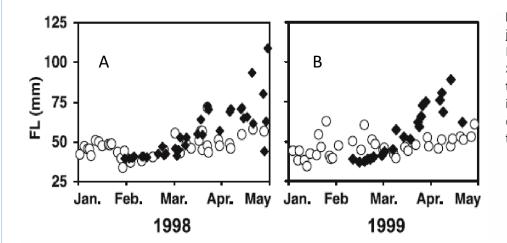


Figure 9 Two years (A and B) of data of juvenile Chinook Salmon size from the Yolo Bypass (black diamonds) and in the adjacent Sacramento River mainstem (open circles) that demonstrate the role of habitat mosaics in creating phenotypic diversity and potential differences in outmigration timing. Modified from Sommer et al. (2001).

2013). Such diversity stabilizes inter-annual variation in juvenile production (Thorson et al. 2014). Variation in size and timing of outmigration increases the likelihood that some individuals experience optimal arrival timing in variable riverine, estuarine, and early ocean conditions (Satterthwaite et al. 2014; Huber and Carlson 2015). In some years, juvenile salmon that leave their natal rivers as small fry (<55 mm) and rear for several months downstream become a large proportion of a preturns (Miller et al. 2010; Sturrock et al. 2015). Runng in estuarine habitat substantially improves Chinook Salmon survival rates (Magnusson and Hilborn 2003). Thus, for salmon in a variable climate, different habitats may be of different importance in different years.

Hatchery Impacts

The first North American commercial salmon cannery opened in Sacramento in 1864, and the industry rapidly spread north (NWPC 2011). Sharp declines in salmon abundance as a result of habitat degradation and overfishing led in 1870 to the establishment of hatcheries, or "breederies" (Stone 1874; Leitritz 1970). Fall-run fish migrate, spawn, and outmigrate quickly, and so they became the primary stock for hatchery propagation (Hallock 1978). Currently, five hatcheries propagate fall and late-fall-run Chinook in the Central Valley: four state-operated hatcheries (Feather River Hatchery, Nimbus Fish Hatchery on the American River, Mokelumne River Hatchery, and Merced River Fish Facility) and one federallyoperated hatchery (Coleman National Fish Hatchery on Battle Creek). Together, these hatcheries typically release >30 million juvenile Chinook Salmon each

year (Huber and Carlson 2015). These hatcheries, and the remaining natural spawning areas, support culturally and economically important tribal, sport, and commercial fisheries. For instance, in 2013, 297,409 Chinook Salmon were harvested commercially, and 175,307 were recreationally caught, for economic benefits of \$244 million and \$105 million, respectively (PFMC 2014).

Hatchery fish create conservation challenges when they mingle with wild fish and use shared resources. Salmon hatcheries produce many more smolts from a small number of spawners than would be produced in nature. Large numbers of hatchery salmon can bolster predator populations that then prey more heavily on wild salmon (CALFED 2000). During the 2012 16 drought, the percentage of wild fish fell disproportionately, and led to greater dominance by hatchery-based fish (Willmes et al. 2018). For many years, hatchery effects were a concern largely in freshwater because of concerns about the limited carrying capacity of freshwater habitats. However, the ocean's carrying capacity has become better understood, and hatchery salmon can influence growth and survival of wild salmon stocks and other species in the ocean (Ruggerone et al. 2010; Ruggerone and Irving 2018). Thus, the release of millions of hatchery fish from one river system can have broad effects. The degree and mechanisms of competition between hatchery and wild fish requires further research into spawning dynamics, rearing habitat, and food limitations in both freshwater and the ocean.

Hatchery managers make several logistical decisions that influence diversity and resilience of wild stocks:

the number of each sex to use, the number of fish to produce, the size and stage to release, and where and when to release the fish. The number, size, location, and timing of release of artificially-propagated fallrun Chinook have become more standardized across hatcheries in the Central Valley. These practices result in relatively similar-sized juveniles entering the ocean within a narrow temporal window (Huber and Carlson 2015). Because Central Valley fallrun Chinook Salmon populations are dominated by hatchery-produced fish, this homogenization of release strategies has presumably weakened the portfolio effect (Barnett–Johnson et al. 2007; Carlson and Satterthwaite 2011; Satterthwaite and Carlson 2015).

Trucking hatchery fish for release has influenced the dynamics and resilience of both hatchery and wild fish. Currently, about 40% the Chinook Salmon produced in Central Valley hatcheries are trucked to San Pablo Bay for release (Huber and Carlson 2015). Trucking is used to circumvent the mortality associated with down-river migration. However, the trucking program has consequences that erode the resilience of the stocks.

- 1. Trucking decreases the variation in when fish that migrate downstream volitionally arrive at the ocean Trucking decreases variation in ocean arrival timing relative to fish migrating downstream volitionally. Downstream-migrating fish use diverse corridors and rearing habitats that vary outmigration timing and fish condition. For example, salmon in the Yolo Bypass slow their migration, presumably to take advantage of feeding opportunities in the Bypass (Sommer et al. 2001). Larger body size is known to improve early-marine survival, and delayed migration might contribute to more variable ocean arrival timing. Variable timing of ocean entry influences salmon survival via match-mismatch dynamics (Satterthwaite et al. 2014)-individuals that arrive when prey resources are plentiful grow quickly and survive. Variable timing within and among populations buffers populations from uncertain ocean conditions.
- Trucked salmon do not imprint to the characteristics of their natal stream.
 Consequently, when trucked smolts return as

adults, many stray into rivers more frequently than fish that outmigrated volitionally (Palmer-Zwahlen and Kormos 2015; Keefer and Caudill 2014). Straying of trucked hatchery fish, especially into streams without hatcheries, reduces local adaptation in the recipient population and degrades local adaptations. Indeed, the trucking program is a likely cause of the genetic homogenization of Central Valley fallrun Chinook Salmon (Williamson and May 2005; Meek et al. 2014, 2016); this homogenization is unusual for such a large salmon stock complex. Moreover, unmarked hatchery fish on the spawning grounds mask declines in the abundance of wild fish (Johnson et al. 2012). Finally, elevated straying leads to more similar dynamics among all populations, which weakens portfolio performance (Satterthwaite and Carlson 2015).

Actions to Facilitate Salmon Resilience to Climate Variability

The highly variable genetic and phenotypic characteristics of salmon promoted their resilience and abundance in the variable landscape of historical California. The modern California landscape challenges salmon with: lack of access to reliable cold water for spawning, lack of nursery habitat for all young life stages, and simplified migratory corridors occupied by invasive predators and competitors (Sabal et al. 2016; Lehman et al. 2017). In general, the simplified and shrunken area to which salmon have access leads to smaller, simpler, and less diverse salmon populations. Restoring habitat complexity is essential to restore salmon resilience to stress.

Salmon have four responses to environmental stress:

1. **Adapt.** Depending on the degree and pace of change, salmonids can adapt to shifting conditions. Such local adaptation to high temperature has likely occurred in some California trout (Verhille et al. 2015). The process is complicated by temperature effects on other stressors, such as disease organisms and their vectors (Schaff et al. 2017). Increased genetic and phenotypic diversity is fodder for selection and adaptive evolution; however, there are also

clear physiological limits on the ability of salmon to adapt to temperature increases (Muñoz et al. 2015).

- 2. **Hunker Down**. Individuals find thermal refuges in groundwater springs or shaded habitats and wait for the stressor to pass (i.e., a resistance strategy). Increased habitat diversity increases the chance that members of a population will find suitable refuges.
- 3. **Move.** Individuals or populations may move to new, more suitable locations. Insurmountable barriers and habitat fragmentation have greatly limited the ability of salmon populations to move long distances in most California rivers.
- 4. **Extinction or Extirpation.** If individuals are unable to move, acclimate, or adapt, then populations are likely to die out.

Humans have greatly reduced the ability of salmon to exercise the first three options while increasing the likelihood and rate of the fourth. Management can facilitate salmon recovery and resilience by enhancing their ability to adapt, hunker down, or move (Beechie et al. 2013; Mantua et al. 2016; NMFS 2014). Management actions that build on historical adaptations of salmon to California's climate are most likely to yield positive outcomes.

Four approaches are likely to improve the ability of salmon to persist in a changing climate.

1. Improve Upstream Access. Blocked access to cold-water habitat can be addressed in several ways. Removal of barriers is a near-term option where the political will exists and socio-economic considerations allow. Some dams are unlikely to be removed, although fish passage structures are possible at some (e.g., NMFS 2009). The value of such work has been shown in smaller streams such as Butte Creek, with substantial improvements in naturally-spawning springrun Chinook Salmon escapement (Johnson and Lindley 2016). Because of the complexities, and lack of proven success to facilitate volitional passage around large dams, interest has focused on the feasibility of using trap-and-transport methods. Substantial engineering, biological, and societal issues are associated with this approach. However, for winter-run and springrun Chinook Salmon, trap-and-transport is an important option to consider because they are most vulnerable to climate effects in their current habitats (Lindley et al. 2007; NMFS 2009; Lusardi and Moyle 2017).

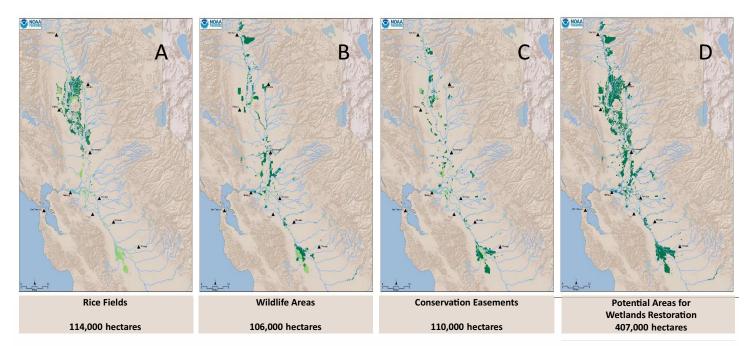
2. Improve Bioenergetic Conditions. Higher temperatures increase bioenergetic stress and susceptibility to disease (Schaff et al. 2017). Warmer water increases the amount of food needed to meet the higher metabolic demands. Salmon, therefore, have greater resilience if warm-season water temperatures can be reduced, or prey availability can be increased, or both.

Existing infrastructure can sometimes mitigate water-temperature stress. Specifically, increased hypolimnetic releases from reservoirs maintains cold-water habitat below dams. This is a key strategy for winter-run Chinook Salmon, where summer releases from Keswick and Shasta dams help sustain developing eggs (NMFS 2009). Similarly, releases from Oroville Dam are managed to provide cooler temperatures for steelhead downstream. The effect is geographically limited to waters below major dams, and is more difficult or less effective when reservoir storage is low. Coordinated operations ean_conserve cold water supplies for the most at-risk populations.

Habitat restoration is broadly expected to create spatial and temporal refuges and options for salmon and trout. For example, tidal inundation in Suisun Marsh generates warming and cooling patterns (Enright et al. 2013) that may provide thermal refuges for fish. Similarly, on the Yolo Bypass, wind and topography generate different patterns of temperature variability than the adjacent Sacramento River (Sommer et al. 2001; Goertler et al. 2017). However, little of the targeted restoration in the Delta has yet been completed, and so results are lacking.

Enhanced food supply is the other key tool to improve salmon bioenergetics. The bioenergetic benefits of improved food availability in seasonally-inundated floodplain habitat are amplified by higher consumption rates at lower activity levels (Sommer et al. 2001). Hence, a major goal of habitat restoration efforts is

AUGUST 2018





to improve connectivity between river and floodplain habitat (NMFS 2009).

Increased duration of inundation enhances the benefit of floodplain habitat to more individuals of each population and to more populations (Katz et al. 2017). Long-term data from the Yolo Bypass reveal that increasing the duration of flooding enhances use of off-channel habitat and increases fish size at migration (Takata et al. 2017). In the Central Valley, many seasonallyinundated habitats in the form of rice fields, wildlife refuges, and duck clubs continue to support wildlife. Salmon recovery efforts on these lands can include restoration of access-either temporary access by season, or access in different areas in different years. For inundated areas without direct fish access, production and release of invertebrates can subsidize food supply in accessible habitat. Preliminary analysis suggests that re-operation of these lands to provide salmon habitat could recover as much as 35% of historic floodplain habitat (Figure 10).

Seasonally-flowing streams may be another important habitat for refuge and food supply for young salmon in some years (Maslin et al. 1996, 1998, unreferenced, see "Notes"; Limm and Marchetti 2009; Phillis et al. 2018). There is substantial evidence from the Pacific Northwest that restoration of tidal marsh in the estuary could also generate major food-web benefits (Shreffler et al. 1990; Miller and Simenstad 1997; Bottom et al. 2005). Moreover, restoration of tidal marsh and floodplain habitat is likely to benefit other native fishes (Sommer et al. 1997; Brown LR. 2003; Feyrer et al. 2006; Sherman et al. 2017).

3. **Restore Life-History Diversity.** Different life stages of salmon require different habitats; in different years, they require those habitats in different geographic areas. Within a watershed, habitat diversity allows access to a broader spatial and temporal range of suitable refuges. Diverse refuges allow individuals to pursue diverse strategies with varying degrees of success, thereby distributing risk. Across watersheds, habitat diversity–coupled with the fidelity of salmon

returning to spawn in their natal rivers— allows populations to diverge genetically, and to adapt to different stressors in different watersheds. Salmon from floodplain versus riverine habitats show the large phenotypic differences that can result from using different habitats (Goertler et al. 2017). Given the significant loss of historical salmon habitat, a mosaic of aquatic habitats to support all stages would better allow California salmon stocks to withstand stochastic events and a changing climate.

Bottlenecks in survival can occur in all three major habitats: freshwater streams, estuaries, and the ocean. Diverse types of high-capacity habitats permit salmon to avoid poor habitat and reduce inter-specific competition-but only if phenotypes and/or timing of habitat use are different. California's climate was remarkably variable historically, and in all modeled future climate scenarios: diverse, accessible, high-quality habitat will contribute to variable growth rates and variability in phenotypes, including outmigrant behaviors and timing. This life-history diversity is thought to create diverse sub-populations with more reliable overall population growth rates. Performance will vary across watersheds and through time with this diversification, and, much like a stock portfolio's diversification, can thereby reduce overall risk. The effects of ocean fishing will likely change with climate change and require new considerations for sustainable harvest management (Worden et al. 2010). In years when both ocean and freshwater habitats are poor, diverse populations of sufficient size can better rebound.

4. Artificial Propagation. Hatcheries can be important parts of a conservation strategy for imperiled stocks, despite substantial issues with some traditional practices (see above). Modern hatcheries can involve any part of the salmon life cycle and, as a result, they shape demographic and genetic components of salmon populations. Reliance on hatchery production has been a tool to sustain salmon populations by promoting increased juvenile survival to adulthood during poor ocean and freshwater conditions. Hatcheries can provide temporary refuge under the most extreme conditions. During the recent drought, hatchery propagation compensated for extremely low egg-to-fry survival in rivers, while trucking hatchery juveniles probably boosted survival of juveniles at the cost of increased straying rates of adults. For imperiled stocks (particularly winter-run Chinook Salmon) considerable effort is routinely invested in reducing the effects of hatchery production on genetic integrity. For viable salmon populations, hatchery practices that assist in short-term protection of stocks must support the longer-term genetic and demographic needs of natural-spawning salmon (Johnson and Lindley 2016). Efforts to reduce straying and to reduce significant gene flow between hatchery and natural-origin salmon are essential to allow the maintenance or re-emergence of locallyadapted populations (Araki et al. 2008; Christie et al. 2016).

Newly-developed analytical tools provide ways to assess which of these various actions—or combination of actions—provide the greatest benefits to the portfolios of different runs and populations to promote recovery in a changing climate (Hendrix et al. 2014; Yamane et al. 2018).

CONCLUSIONS

Improving upstream and floodplain access as well as bioenergetic conditions, restoring life-history diversity, and careful consideration of artificial propagation practices provide a suite of processbased management objectives that could collectively strengthen the salmon portfolio. Over the last 170 years, California's aquatic habitats, and the salmon that rely upon them, have lost much of their complexity. To successfully deal with California's variable and warming climate, California's salmon and steelhead need more habitat options than they have now. Access to diverse habitats will allow salmon to express the genetic and phenotypic diversity that gave them the portfolio to thrive in California's historical climate. Re-investing in that portfolio is the most likely way to bolster the persistence of salmonids in California.

ACKNOWLEDGEMENTS

The authors gratefully acknowledge the University of California Davis Coastal and Marine Sciences Institute's Center for Coastal Ocean Issues, the Delta Stewardship Council, and the Delta Science Program who convened the symposium that brought us together. We thank Charleen Gavette and Steve Edmonson, NOAA Fisheries West Coast Region, for the figures on habitat loss and recovery potential. Two anonymous reviewers offered insightful and constructive remarks. Bruce Herbold particularly thanks Marina Brand, recently retired from the Delta Science Program, for her support.

This work is dedicated to Zeke Grader, long-standing champion for California's salmon, who died just before the symposium that brought the authors together.

REFERENCES

Araki H, Berejikian BA, Ford MJ, Blouin MS. 2008. Fitness of hatchery-reared salmonids in the wild. Evol Appl 1(2):342–355. https://doi.org/10.1111/j.

Barnett-Johnson R, Ramos FC, Pearson TE, Grimes CB, MacFarlane RB. 2008. Tracking natal origins of salmon using isotopes, otoliths, and landscape geology. Limnol Oceanogr 53(4):1633–1642. https://doi.org/10.4319/lo.2008.53.4.1633

Beamish RJ, Mahnken C. 2001. A critical size and period hypothesis to explain natural regulation of salmon abundance and the linkage to climate and climate change. Prog. Oceanogr 49:423–437. https://doi.org/10.1016/S0079-6611(01)00034-9

Beechie, T, Imaki H, Greene J, Wade A, Wu H, Pess G, Roni P, Kimball J, Stanford J, Kiffney P, Mantua N. 2013. Restoring salmon habitat for a changing climate. River Res App, 29:939–960. https://doi.org/10.1002/rra.2590

Biondi FC, Isaacs C, Hughes MK, Cayan DR, Berger WH. 2000. The near-1600 dry/wet knockout: Linking terrestrial and near-shore ecosystems. In: Proceedings of the 24th Annual Climate Diagnostics and Prediction Workshop. U.S. Department Commerce, NOAA. Available from: https://wolfweb.unr.edu/homepage/fbiondi/AD1600_pap. pdf Bottom DL, Jones KK, Cornwell TJ, Gray A, Simenstad CA. 2005. Patterns of Chinook Salmon migration and residency in the Salmon River Estuary (Oregon). Estuar Coast Shelf Sci 64:79–93. Available from: http://www.dtic.mil/get-tr-doc/pdf?AD=ADA621847

Brown LR. 2003. Will tidal wetland restoration enhance populations of native fishes? San Franc Estuary Watershed Sci [Internet]. [cited 2003 Jan 01];(1)1. http:// repositories.cdlib.org/jmie/sfews/vol1/iss1/art2

CALFED: California Bay-Delta Program. 2000. Ecosystem restoration program plan strategic plan for ecosystem restoration final programmatic EIS/EIR technical appendix. Available from: *http://calwater.ca.gov/content/Documents/ERPP_Vol_3.pdf*

Carlson SM, Satterthwaite WH. 2011. Weakened portfolio effect in a collapsed salmon population complex. Can J Fish Aquat Sci, 68(9) 1579–1589. *https://doi. org/10.1139/f2011-084*

Checkley DM, Barth JA. 2009. Patterns and processes in the California Current System. Prog Oceanogr 83:49–64. https://doi.org/10.1016/j.pocean.2009.07.028

Christie MR, Marine ML, Fox SE, French RA, Blouin MS. 2016. A single generation of domestication heritability alters the expression of hundreds of genes. Nature Communications volume7, Article number: 10676. https://doi.org/10.1038/ncomms10676

Cloern JE, Knowles N, Brown LR, Cayan D, Dettinger MD, Morgan TL, Schoellhamer DH, Stacey MT, van der Wegen M, Wagner RW, Jassby AD. 2011. Projected evolution of California's San Francisco Bay-Delta-River System in a century of climate change. PLoS ONE 6(9): e24465. https://doi.org/10.1371/journal.pone.0024465

Cordoleani F, Notch J, McHuron AS, Ammann AJ, Michel CJ. 2017. Movement and survival of wild Chinook Salmon smolts from butte creek during their out-migration to the ocean: comparison of a dry year versus a wet year. Trans Am Fish Soc 147:171–184. https://doi.org/10.1002/tafs.10008

Corline, NJ., Sommer T, Jeffres CA, Katz J. 2017. Zooplankton ecology and trophic resources for rearing native fish on an agricultural floodplain in the Yolo Bypass California, USA. Wetlands Ecol Manag https://doi.org/10.1007/s11273-017-9534-2

Dale KE, Daly EA, Brodeur RD. 2016. Interannual variability in the feeding and condition of subyearling Chinook Salmon off Oregon and Washington in relation to fluctuating ocean conditions. Fish Oceanog 26:1–16. https://doi.org/10.1111/fog.12180

Dettinger M. 2011. Climate change, atmospheric rivers, and floods in California - a multimodel analysis of storm frequency and magnitude changes. J Am Water Resour Assoc 347:514–523. https://doi.org/10.1111/j.1752-1688.2011.00546.x

Di Lorenzo E, Schneider N, Cobb KM, Franks PJS, Chhak K, Miller AJ, McWilliams CM, Bograd SJ, Arango H, Curchitser E, Powell TM, Riviere P. 2008: North Pacific Gyre Oscillation links ocean climate and ecosystem change. Geophys Res Lett 35(8):L08607. https://doi.org/10.1029/2007gl032838

Duffy EJ, Beauchamp DA. 2011. Rapid growth in the early marine period improves the marine survival of Chinook Salmon (*Oncorhynchus tshawytscha*) in Puget Sound, Washington. Can J Fish Aquat Sci 68:232–240. *https://doi.org/10.1139/F10-144*

Enright C, Culberson SD, Burau J. 2013. Broad timescale forcing and geomorphic mediation of tidal marsh flow and temperature dynamics. Estuaries Coasts 36(6):1319–1339 https://ca.water.usgs.gov/pubs/2013/ EnrightCulbersonBurau2013.pdf

Feyrer F, Sommer T, Harrell W. 2006. Managing floodplain inundation for native fish: production dynamics of age-0 Splittail in California's Yolo Bypass. Hydrobiologia 573:213–226. https://doi.org/10.1007/s10750-006-0273-2

Fiedler P, Mantua NJ. 2017. How are warm and cool years in the California Current related to ENSO? J Geophys Res Oceans 122:5936–5951. https://doi.org/10.1002/2017JC013094

Figge F. 2004. Bio-folio: applying portfolio theory to biodiversity. Biodiv Conserv 13:827–849. *https://doi.org/10.1023/B:BIOC.0000011729.93889.34*

Fisher FW. 1994. Past and present status of Central Valley Chinook Salmon. Conserv Biol 8: 870–873. http://www.jstor.org/stable/2386533 Franks SE, Lackey RT. 2015. Forecasting the most likely status of wild salmon in the California Central Valley in 2100. San Franc Estuary Watershed Sci [Internet]. [cited 2015 Jan 01];13(1). http://escholarship.org/uc/item/3vt5z15p

Fry DH. 1961. King Salmon spawning stocks of the California Central Valley, 1949-1959. Calif Fish Game 47:55–71.

Goertler PAL, Sommer TR, Satterthwaite WH, Schreier BM. 2017. Seasonal floodplain-tidal slough complex supports size variation for juvenile Chinook Salmon (*Oncorhynchus tshawytscha*). Ecol Freshw Fish 2017:1–14. *https://doi.org/10.1111/eff.12372*

Hallock RJ. 1978. A description of the California department of fish and game management program and goals for the Sacramento River system salmon resource. Technical report. [Sacramento (CA)]: California Department of Fish Game.

Hayes SA, Bond MH, Hanson CV, Freund EV, Anderson EC, Ammann AJ, MacFarlane RB. 2006. Steelhead growth in a small central California watershed: upstream and estuarine rearing patterns. Trans Am Fish Soc 137:114– 128. *https://doi.org/10.1577/T07-043.1*

Healey M. 1982. Juvenile Pacific salmon in estuaries: the life support system. In: Kennedy VS, editor. Estuarine comparisons. Proceedings of the Sixth Biennial International Estuarine Research Conference; 1981 Nov 1–6; Gleneden Beach, OR.
[New York (NY)]: Academic Press. p. 315–341. https://doi.org/10.1016/B978-0-12-404070-0.50025-9

Hendrix N, Criss A, Danner E, Greene CM, Imaki H, Pike A, Lindley ST. 2014. Life cycle modeling framework for Sacramento River Winter run Chinook Salmon, NOAA Technical Memorandum 530. [Santa Cruz (CA)]: National Marine Fisheries Service, Southwest Fisheries Science Center. https://swfsc.noaa.gov/publications/TM/SWFSC/ NOAA-TM-NMFS-SWFSC-530.pdf

Henery RE, Sommer TR, Goldman CR. 2010. Growth and methylmercury accumulation in juvenile Chinook Salmon in the Sacramento River and its floodplain, the Yolo Bypass, Trans Am Fish Soc 139:550–563. https://doi.org/10.1577/T08-112.1

AUGUST 2018

Hilborn RW, Quinn T, Schindler D, Rogers D. 2003. Biocomplexity and fisheries sustainability. Proc Nat Acad Sci 100:6564–6568. https://doi.org/10.1073/pnas.1037274100

- Huber ER, Carlson SM. 2015. Temporal trends in hatchery releases of fall-run Chinook Salmon in California's Central Valley. San Franc Estuary Watershed Sci [Internet]. [cited 2015 Jan 01];13(2). http://escholarship.org/uc/item/7237t9xn
- Hwan JL, Fernández-Chacón A, Buoro M, Carlson SM. 2017. Dry season survival of juvenile salmonids in an intermittent coastal stream. Can J Fish Aquat Sci. https://doi.org/10.1139/cjfas-2017-0026. Available at: http://www.nrcresearchpress.com/doi/pdf/10.1139/ cjfas-2017-0026
- Ingram BL, Malamud–Roam F. 2013. The west without water. [Berkeley (CA)]: University of California Press. 256 p.
- Jacox MG, Alexander MA, Mantua NJ, Scott JD, Hervieux G, Webb RS, Werner FE, 2017. Multiyear extreme ocean temperatures with impacts on living marine resources off the US west coefficient uring 2016. In: Explaining extreme events of 2016 from a climate perspective. Bull Amer Meteor Soc 98(12):S27-S33. https://doi.org/10.1175/BAMS-D-17-0119.1
- Jeffres CA, Opperman JJ, Moyle PB. 2008. Ephemeral floodplain habitats provide best growth conditions for juvenile Chinook Salmon in a California river. Environ Biol Fish 83(4):449–458. http://dx.doi.org/10.1007/s10641-008-9367-1
- Johnson RC, Lindley ST. 2016. Central Valley Recovery Domain. Pages 83–108 in Williams TH, Spence BC, Boughton DA, Johnson RC, Crozier LG, Mantua NJ, O'Farrell MR, Lindley ST. Viability assessment for Pacific Salmon and Steelhead listed under the Endangered Species Act: southwest. U.S. Department of Commerce, NOAA Technical Memorandum NMFS-SWFSC-564 https://doi.org/10.7289/V5/TM-SWFSC-564
- Johnson RC, Weber PK, Wikert JD, Workman M, MacFarlane RB, Grove MJ, Schmitt AK. 2012. Managed metapopulations: do salmon hatchery 'sources' lead to in-river 'sinks' in conservation? PLoS ONE 7:2 https://doi.org/10.1371/journal.pone.0028880

- Johnstone JA, Dawson TE. 2010. Climatic context and ecological implications of summer fog decline in the coast redwood region. Proc Nat Acad Sci 107:4533-4538. https://doi.org/10.1073/pnas.0915062107
- Katz JVE, Jeffres C, Conrad JL, Sommer TR, Martinez J, Brumbaugh S. 2017. Floodplain farm fields provide novel rearing habitat for Chinook Salmon. PLoS ONE 12(6):e0177409. https://doi.org/10.1371/journal.pone.0177409
- Keefer ML, Caudill CC. 2014. Homing and straying by anadromous salmonids: a review of mechanisms and rates. Rev Fish Biol Fisheries 24:333–368. https://doi.org/10.1007/s11160-013-9334-6
- Kendall NW, McMillan JR, Sloat MR, Buehrens TW, Quinn TP, Pess GR, Zabel RW. 2014. Anadromy and residency in Steelhead and rainbow trout *Oncorhynchus mykiss*: a review of the processes and patterns. Can J Fish Aquat Sci 72:1–24. *https://doi.org/10.1139/ cjfas-2014-0192*
- Kilduff DP, DiLorenzo E, Botsford LW, Teo SL. 2015. Changing central Pacific El Niños reduce stability of North American salmon survival rates. Proc Nat Acad Sci 112:10962-10966. https://doi.org/10.1073/pnas.1503190112
- Koellner T, Schmitz OJ 2006. Biodiversity, ecosystem function, and investment risk. BioScience 56:977–985. https://doi.org/10.1641/0006-3568(2006)56[977:BEFA IR]2.0.CO;2
- Lehman B, Huff DD, Hayes SA. 2017. Relationships between Chinook Salmon swimming performance and water quality in the San Joaquin River, California. Trans Am Fisheries Soc 146(2):349–358. https://doi.org/10.1080/00028487.2016.1271827
- Leitritz E. 1970. A history of California's fish hatcheries, 1870–1960. Fish Bulletin 150. [Sacramento (CA)]: California Department of Fish and Game. 92 p.
- Lindley ST, Grimes CB, Mohr MS, Peterson W, Stein J, Anderson J, Bottom D, Botsford L, Busack C, Collier T, et al. 2009. What caused the Sacramento River fall Chinook Salmon stock collapse? NOAA Technical Memorandum NMFS-SWFSC 447. Available from: *ftp://ftp.pcouncil. org/pub/Salmon%20EFH/169_Lindley_et_al_2009.pdf*

Lindley ST, Schick RS, Mora E, Adams PB, Anderson JJ, Greene S, Hanson C, May B, McEwan D, MacFarlane RB, et al. 2007. Framework for assessing viability of threatened and endangered Chinook Salmon and steelhead. Sacramento-San Joaquin Basin. San Franc Estuary Watershed Sci [Internet]. [cited 2007 Jan 01];5(1). https://doi.org/10.15447/sfews.2007v5iss1art4

Limm M, Marchetti MP. 2009. Contrasting patterns of juvenile Chinook Salmon (*Oncorhynchus tshawytscha*) growth, diet, and prey densities in off-channel and main stem habitats on the Sacramento River. Environ Biol Fishes 85(2):141–151.

https://doi.org/10.1007/s10641-009-9473-8

- Lisi PJ, Schindler DE, Bentley KT, Pess GR. 2013. Association between geomorphic attributes of watersheds, water temperature, and salmon spawn timing in Alaskan streams. Geomorphology 185:78–86. https://doi.org/10.1016/j.geomorph.2012.12.013
- Magnusson A, Hilborn R. 2003. Estuarine influence on survival rates of Coho (*Oncorhynchus kisutch*) and Chinook Salmon (*Oncorhynchus tshawytscha*) released from hatcheries on the U.S. Pacific Coast. Estuaries 26: 1094–1103. *https://doi.org/10.1007/BF02803366*
- Mantua NJ, Hare SR, Zhang Y, Wallace JM, Francis RC. 1997: a Pacific interdecadal climate oscillation with impacts on salmon production. Bull Am Met Soc 78:1069–1079. https://doi.org/10.1175/1520-0477(1997)078%3C1069:APICOW%3E2.0. C0;2
- Maslin PE, McKinney WR, Moore TL. 1996. Intermittent streams as rearing habitat for Sacramento River Chinook Salmon. In: Anadromous Fish Restoration Program. [Stockton (CA)]: U.S. Fish and Wildlife Service. 29 p. Available from: http://www.calwater.ca.gov/Admin_Record/D-022206.pdf
- McClure MM, Carlson SM, Beechie TJ, Pess GR, Jorgenson JC, Sogard SM, Sultan SE, Holzer DM, Travis J, Sanderson BL, Power ME, Carmichael RW. 2008. Evolutionary consequences of habitat loss for Pacific anadromous salmonids. Evol App 1:300–318. https://doi.org/10.1111/j.1752-4571.2008.00030.x

Meek M, Baerwald M, Stephens M, Goodbla A, Tomalty K, Miller M, May B. 2016. Sequencing improves our ability to study threatened migratory species: genetic population assignment in California's Central Valley Chinook Salmon. Ecol Evol 6(21):7706–7716. https://doi.org/10.1002/ece3.2493

- Meek M, Stephens MR, Wong AK, Tomalty K, May B, Baerwald M. 2014. Genetic characterization of California's Central Valley Chinook Salmon. Ecology 95(5):1431. https://doi.org/10.1890/13-2087R.1
- Merz JE, Moyle PB. 2006. Salmon, wildlife, and wine: Marine-derived nutrients in human dominated ecosystems of Central California. Ecol App 16(3):999– 1009. https://doi.org/10.1890/1051-0761(2006)016[099 9:SWAWMN]2.0.CO
- Michel CJ, Ammann AJ, Chapman ED, Sandstrom PT, Fish HE, Thomas MJ, Singer GP, Lindley ST, Klimley AP, MacFarlane RB. 2013. The effects of environmental factors on the migratory movement patterns of Sacramento River yearling late-fall run Chinook Salmon (*Oncorhynchus tshawytscha*). Env Biol Fish 96:257–271. https://doi.org/10.1007/s10641-012-9990-8 http://link.springer.com/content/pdf/10.1007/ s10641-012-9990-8.
- Michel CJ, Ammann AJ, Lindley ST, Sandstrom PT, Chapman ED, Thomas MJ, Singer GP, Klimley AP, MacFarlane RB. 2015. Chinook Salmon outmigration survival in wet and dry years in California's Sacramento River Can J Fish Aquat Sci 72:1749–1759. https://doi.org/10.1139/cjfas-2014-0528
- Miller JA, Simenstad CA. 1997. A comparative assessment of a natural and created estuarine slough as rearing habitat for juvenile Chinook and Coho Salmon. Estuaries 20:792. *https://doi.org/10.2307/1352252*
- Moore JW, McClure M, Rogers L A, Schindler DE. 2010. Synchronization and portfolio performance of threatened salmon. Conserv Lett 3:340–348. https://doi.org/10.1111/j.1755-263X.2010.00119.x

Moore JW, Yeakle JD, Peard D, Lough J, Beere M. 2014. Life-history diversity and its importance to population stability and persistence of a migratory fish: Steelhead in two large North American watersheds. J Anim Ecol 83(5):1035–46. https://doi.org/10.1111/1365-2656.12212 Moyle P, Lusardi R, Samuel P, Katz J. 2017. State of the salmonids: status of California's emblematic fishes 2017. [Davis (CA)]: Center for Watershed Sciences, University of California, Davis and California Trout. 579 p. *https:// watershed.ucdavis.edu/files/content/news/SOS%20II_ Final.pdf*

Muñoz, NJ, Farrell, AP, Heath, JW, Neff BD. 2015. Adaptive potential of a Pacific Salmon challenged by climate change. Nature Clim Change 5:163–166. *https://doi.org/10.1038/nclimate2473*

NMFS: National Marine Fisheries Service. 2009. Biological and conference opinion on the long-term operations of the Central Valley Project and State Water Project. Long [Beach (CA)]: NMFS. Available from: http://www. swr.noaa.gov/ocap/NMFS_Biological_ and_Conference_ Opinion_on_the_Long-Term_Operations_of_the _CVP_ and_SWP.pdf

NMFS: National Marine Fisheries Service. 2014. Recovery plan for the evolutionarily significant units of Sacramento River Winter-run Chinook Salmon and Central Valley Spring-run Chinook Salmon and the distinct population segment of California Central Valley Steelhead. California Central Valley Area Office. July 2014. Available from: http://www.westcoast.fisheries. noaa.gov/protected_species/satmon_steelhead/recovery_ planning_and_implementation/california_central_valley/ california_central_valley_recovery_plan_documents.html

NWPC: Northwest Power Council. 2011. Columbia River history. [accessed 2017 Nov 29]. Available from: https://www.nwcouncil.org/history/Canneries

Phillis CC, Sturrock AM, Johnson RC, Weber PK. 2018.
Endangered winter-run Chinook Salmon rely on diverse rearing habitats in a highly altered landscape.
Biol Conserv 217:358–362.
https://doi.org/10.1016/j.biocon.2017.10.023

Palph FM Dattinger MD 2012 Historical and not

Ralph FM, Dettinger MD. 2012. Historical and national perspectives on extreme West Coast precipitation associated with atmospheric rivers during December 2010. Bull Amer Meteor Soc 93:783–790. https://doi.org/10.1175/BAMS-D-11-00188.1

Ricker WE. 1981. Changes in the average size and average age of Pacific salmon. Can J Fish Aquat Sci 38:1636–1656. *https://doi.org/10.1139/f81-213*

Ruggerone GT, Irvine JR. 2018. Numbers and biomass of natural- and hatchery-origin Pink Salmon, Chum Salmon, and Sockeye Salmon in the North Pacific Ocean, 1925–2015. Mar Coastal Fish: Dynam Manag Ecosyst Sci 10:152–168. https://doi.org/10.1002/mcf2.10023

Ruggerone GT, Peterman RM, Dorner B, and Myers KW. 2010. Magnitude and trends in abundance of hatchery and wild Pink, Chum, and Sockeye salmon in the North Pacific Ocean. Mar Coastal Fish: Dynam Manag Ecosyst Sci [Internet] [cited 2011 Jan 09];2:306–328. https://doi.org/10.1577/C09-054.1

Sabal M, Hayes S, Merz J, Setka J. 2016. Habitat alterations and a nonnative predator, the Striped Bass, increase native Chinook Salmon mortality in the Central Valley, California. N Am J Fish Manag 36:309. https://doi.org/10.1080/02755947.2015.1121938

Satterthwaite WH, Carlson SM. 2015. Weakening portfolio effect strength in a hatchery-supplemented Chinook Salmon population complex. Can J Fish Aquat Sci 72(12):1860–1875. https://doi.org/10.1139/cjfas-2015-0169

Satterthwaite WH, Carlson SM, Allen-Moran SD, Vincenzi S, Bograd SJ. 2014. Match-mismatch dynamics and the relationship between ocean-entry timing and relative ocean recoveries of Central Valley fall run Chinook Salmon. Mar Ecol Prog Ser 511:237–248. Available from: http://www.int-res.com/abstracts/meps/ v511/p237-248

Schaaf CJ, Kelson SJ, Nusslé SC, Carlson SM. 2017. Black spot infection in juvenile Steelhead trout increases with stream temperature in northern California. Environ Biol Fish 100:733–744. https://doi.org/10.1007/s10641-017-0599-9

Schindler, DE, Armstrong JB, Reed TE. 2015. The portfolio concept in ecology and evolution. Front Ecol Environ 13:257–263. *https://doi.org/10.1890/140275*

Schindler DE, Hilborn R, Chasco B, Boatwright B, Quinn TP, Rogers LA, Webster MS. 2010. Population diversity and the portfolio effect in an exploited species. Nature 405:609-612. https://doi.org/101038/ nature09060

Sharpe WF. 1994. The Sharpe ratio. J Portfolio Manag Fall 1994:49–58. Available from: http://www.stanford.edu/~wfsharpe/art/sr/sr.htm

- Sherman S, Hartman R, Contreras D, editors. 2017. Effects of tidal wetland restoration on fish: A suite of conceptual models. IEP Technical Report 91. [Sacramento CA)]: California Department Water Resources. Available at: https://www.water.ca.gov/LegacyFiles/iep/docs/tech_ rpts/TR91.Wetland_CM_2Nov2017.pdf
- Simenstad CA, Fresh KL, Salo EO. 1982. The role of Puget Sound and Washington coastal estuaries in the life history of Pacific salmon: an unappreciated function. Estuarine comparisons. [New York (NY)]: Academic Press. p. 343–364. https://doi.org/10.1016/B978-0-12-404070-0.50026-0
- Shreffler DK, Simenstad CA, Thom RM. 1990. Temporary residence by juvenile salmon in a restored estuarine wetland. Can J Fish Aquat Sci 47:2079–2084. https://doi.org/10.1139/f90-232
- Singh D, Swain DL, Mankin JS, Horton DE, Thomas LN, Rajaratnam BN, Diffenbaugh NS. 2016. Recent amplification of the North American winter temperature dipole, J. Geophys Res Atmos 121:9911–9928. https://doi.org/10.1002/2016JD025116
- Sommer TR, Baxter R, Herbold B. 1997. Resilience of splittail in the Sacramento-San Joaquin Estuary. Trans Am Fish Soc 126:961–976. https://doi. org/10.1577/1548-8659(1997)126%3C0961:ROSITS% 3E2.3.C0;2
- Sommer TR, Harrell WC, Mueller-Solger A, Tom B, Kimmerer WJ. 2004. Effects of flow variation on channel and floodplain biota and habitats of the Sacramento River, California, USA. Aquat Conserv: Mar Freshw Ecosyst 14:247–261. Available from: http://www.water. ca.gov/aes/docs/AquaticConservManuscript.pdf
- Sommer TR, Harrell W, Nobriga M. 2005. Habitat use and stranding risk of juvenile Chinook Salmon on a seasonal floodplain. N Am J Fish Manag 25:1493–1504. Available from: http://www.water.ca.gov/aes/docs/Sommer_ NAJFM_2005.pdf
- Sommer TR, Nobriga ML, Harrell WC, Batham W, Kimmerer WJ. 2001. Floodplain rearing of juvenile Chinook Salmon: Evidence of enhanced growth and survival. Can J Fish Aquat Sci 58:325-333. https://doi.org/10.1139/f00-245
- Stine S. 1994. Extreme and persistent drought in California and Patagonia during mediaeval time. Nature 369:546–549. *https://doi.org/10.1038/369546a0*

- Stone L. 1874. Report of operations during 1872 at the United States salmon hatching establishment on the McCloud River. Pp. 168–215 in U.S. Commission on Fish and Fisheries, Report for 1872 and 1873, Part II, Washington, D.C.
- Sturrock AM, Wikert JD, Heyne T, Mesick C, Hubbard AE, Hinkelman TM, Weber PK, Whitman GE, Glessner JJ, Johnson RC. 2015. Reconstructing the migratory behavior and long-term survivorship of juvenile Chinook Salmon under contrasting hydrologic regimes. PLoS ONE 10(5):e0122380. https://10.1371/journal.pone.0122380
- Swain DL, Singh D, Horton DE, Mankin JS, Ballard TC, Diffenbaugh NS. 2017. Remote linkages to anomalous winter atmospheric ridging over the northeastern Pacific. J Geophys Res: Atmospheres 122. https://doi.org/10.1002/2017JD026575
- Swain DL, Langenbrunner B, Neelin JD, Hall A. 2018. Increasing precipitation volatility in twenty-first century California. Nature Climate Change 8:427–433. https://doi.org/10.1038/s41558-018-0140-y
- SWRCB: State Water Resources Control Board. 2016. Central Valley Project and State Water Project 2016 drought contingency plan for water project operations February–November 2016. Available from: http://www. waterboards.ca.gov/waterrights/water_issues/programs/ drought/docs/plans/2016dcpfebnov.pdf
- Takata L, Sommer TR, Conrad JL, Schreier BM. 2017. Rearing and migration of juvenile Chinook Salmon (*Oncorhynchus tshawytscha*) in a large river floodplain. Enviro Biol Fishes 100(9):1105–1120. https://doi.org/10.1007/s10641-017-0631-0
- The Bay Institute. 1998. From the Sierra to the sea: the ecological history of the San Francisco Bay-Delta Watershed. 179 p + app. [San Francisco (CA)]: The Bay Institute.
- Verhille CE, English KK, Cocherell DE, Farrell AP, Fangue NA. 2016. High thermal tolerance of a rainbow trout population near its southern range limit suggests local thermal adjustment. Conserv Physiol 4:1–12. https://doi.org/10.1093/conphys/cow057
- Wells BK, Santora JA, Field JC, MacFarlane RB, Marinovic BB, Sydeman WJ. 2012. Population dynamics of Chinook Salmon (*Oncorhynchus tshawytscha*) relative to prey availability in the central California coastal region. Mar Ecol Prog Ser 457:125–137. Available from: http://www.jstor.org/stable/24876342

Wells BK, Santora JA, Henderson MJ, Warzybok P, Jahnke J, Bradley RW, Huff DD, Schroeder ID, Nelson P, Field JC, Ainley DG. 2017. Environmental conditions and prey-switching by a seabird predator impact juvenile salmon survival. J Mar Syst 174:54. https://doi.org/10.1016/j.jmarsys.2017.05.008

ntips://aoi.org/10.1016/J.jmarsys.2017.05.008

Wells BK, Santora JA, Schroeder ID, Mantua NJ, Sydeman WJ, Huff, DD, Field JC. 2016. Marine ecosystem perspectives on Chinook Salmon recruitment: a synthesis of empirical and modeling studies from the California upwelling system. Mar Ecol Prog Ser 552:271– 284. https://doi.org/10.3354/meps11757

Williams AP, Seager R, Abatzoglou JT, Cook BI, Smerdon JE, Cook ER. 2015. Contribution of anthropogenic warming to California drought during 2012–2014. Geophys Res Lett 42:6819–6828. https://doi.org/10.1002/2015GL064924

Williams JG. 2006. Central Valley Salmon: A perspective on Chinook and Steelhead in the Central Valley of California. San Franc Estuary Watershed Sci [Internet]. [cited 2006 Jan 01];4(3). Available from: https://escholarship.org/uc/item/21v9x1t7

Williams JG. 2010. Juvenile Chinook Salmon (*Oncorhynchus tshawytscha*) in and around the San Francisco Estuary. San Franc Estuary Watershed Sci [Internet]. [cited 2012 Jan 01];10(3). https://escholarship.org/uc/item/96f2t9.xw

Williams TH, Spence BC, Boughton DA, Johnson RC, Crozier LG, Mantua NJ, O'Farrell MR, Lindley ST. 2016.
Viability assessment for Pacific Salmon and Steelhead listed under the Endangered Species Act: Southwest.
U.S. Department of Commerce, NOAA Technical Memorandum NMFS-SWFSC-564. Available from: http:// www.barnett-johnson.com/uploads/1/9/9/0/1990941/ noaa-tm-nmfs-swfsc-564.pdf

Williamson KS, May B. 2005. Homogenization of fall run Chinook Salmon gene pools in the Central Valley of California, USA. N Am J Fish Manag 25:993–1009. https://doi.org/10.1577/M04-136.1

Willmes M, Hobbs JA, Sturrock AM, Bess Z, Lewis LS, Glessner JJ, Johnson RC, Kurth R, and Kindopp J. 2018. Fishery collapse, recovery, and the cryptic decline of wild salmon on a major California river. Can J Fish Aquat Sci *https://doi.org/10.1139/cjfas-2017-0273*

Woodson LE, Wells BK, Weber PK, MacFarlane RB, Whittman GE, Johnson RC. 2013. Size, growth, and origin-dependent mortality of juvenile Chinook Salmon *Oncorhynchus tshawytscha* during early ocean residence. Mar Ecol Prog Ser 487:163–175. https://doi.org/10.3354/meps10353

Worden L, Botsford LW, Hastings A, Holland MD. 2010. Frequency responses of age-structured populations: Pacific salmon as an example. Theor Popul Biol [2010 Dec ddl:78(4):239–49. https://doi.org/0.1016/j.tpb.2010.07.004

Yamane L, Botsford LW, Kilduff DP. 2018. Tracking restoration of population diversity via the portfolio effect. J Appl Ecol 2018;55:472–481. https://doi.org/10.1111/1365-2664.12978

Yoshiyama RM, Fisher FW, Moyle PB. 1998. Historical abundances and decline of Chinook Salmon in the Central Valley Region of California. N Am J Fish Manag 18:487–521. https://doi.org/10.1577/1548-8675(1998)018%3C0487:HAAD0C%3E2.0. C0;2

Yoshiyama RM, Moyle PB, Gerstung ER, Fisher FW. 2000. Chinook Salmon in the California Central Valley: an assessment. Fisheries 25:6–20. *https://doi. org/10.1577/1548-8446(2000)025%3C0006:CSITCC%3 E2.0.C0;2*

Zeug, SC, Sellheim K, Watry C, Wikert JD, Merz J, 2014. Response of juvenile Chinook Salmon to managed flow: lessons learned from a population at the southern extent of their range. N Am Fish Manag Ecol 21(2):155–168. https://doi.org/10.1111/fme.12063

NOTES

Kratville D. 2016. Winter-run Chinook Salmon in the 2014 and 2015 drought. Presentation available from: *https:// nrm.dfg.ca.gov/FileHandler.ashx?DocumentID=118004*

Maslin PE, Lennox M, Kindopp J. 1998. Intermittent streams as rearing habitat for Sacramento River Chinook Salmon (*Oncoryhnchus tshawytscha*). Unpublished report prepared for the U.S. Fish and Wildlife Service under the Authority of the Federal Grant and Cooperative Agreement Act of and the Central Valley Improvement Act. 58 p. Available from: *http:// www.sacramentoriver.org/forum/scripts/library/file. php?file_id=312*